





# 2021 9 Months Investor Presentation

26.10.2021



### **Disclaimer**



İskenderun Demir ve Çelik A.Ş. (İsdemir) may, when necessary, make written or verbal announcements about forward-looking information, expectations, estimates, targets, assessments and opinions. Isdemir has made the necessary arrangements about the amounts and results of such information through its Disclosure Policy. As stated in related policy, information contained in forward-looking statements, whether verbal or written, should not include unrealistic assumptions or forecasts. It should be noted that, actual results could materially differ from estimates taking into account the fact that they are not based on historical facts but are driven from expectations, beliefs, plans, targets and other factors which are beyond the control of our Company. As a result, forward-looking statements should not be fully trusted or taken as granted. Forward-looking statements should be considered valid only considering the conditions prevailing at the time of the announcement. In cases where it is understood that forward-looking statements are no longer achievable, such matter will be announced to the public and the statements will be revised. However, the decision to make a revision is a result of a subjective evaluation. Therefore, it should be noted that, when a party is coming to a judgement based on estimates and forward-looking statements, our Company may not have made a revision at that particular time. Our Company makes no commitment to make regular revisions which would fully cover changes in every parameter. New factors may arise in the future which may not be possible to foresee at this moment in time.



## **Operational and Financial Highlights**



Operational Highlights	2019	2020	9M 2020	9M 2021	Change (9M)
Liquid Steel Production (000 tons)	5,626	4,973	3,809	4,313	13.2%
Flat Steel Production (000 tons)	4,523	3,827	2,863	3,417	19.4%
Long Steel Production (000 tons)	1,026	992	773	561	-27.4%
Flat Steel Shipments (000 tons)	4,517	3,925	2,833	3,336	17.8%
Long Steel Shipments (000 tons)	1,057	1,006	774	551	-28.8%

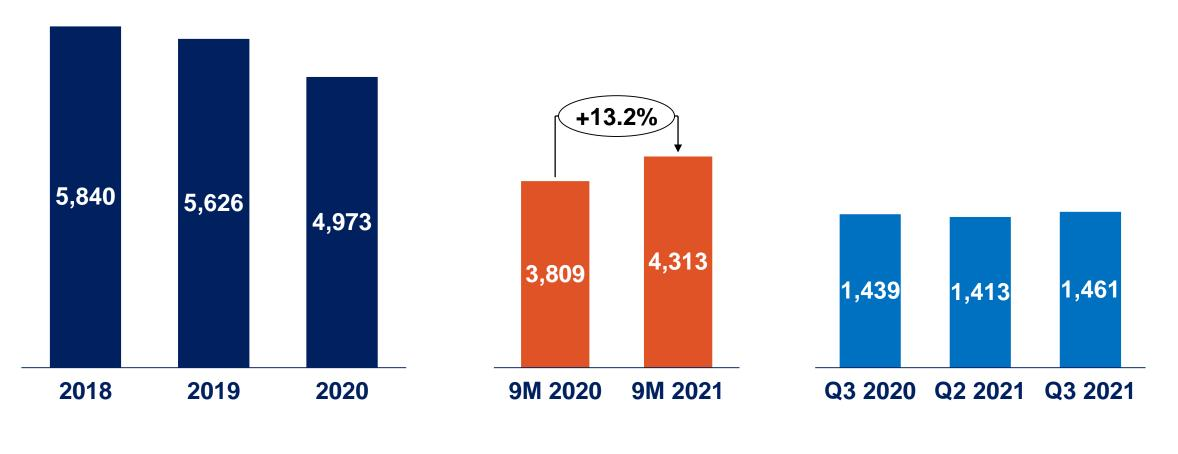
Financial Highlights	2019	2020	9M 2020	9M 2021	Change (9M)
Net Sales Revenue (USD mn)	2,902	2,416	1,719	3,092	79.9%
EBITDA (USD mn)	572	525	334	1,202	259.9%
Net Profit (USD mn)	380	346	159	757	376.1%



# Liquid Steel Production (000 tons)



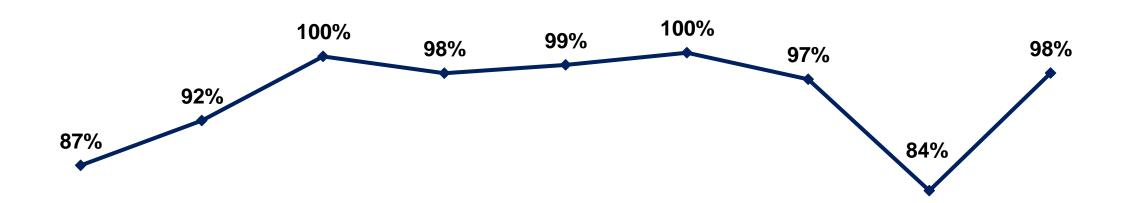
Liquid steel production increased by 13.2% YoY in 9M 2021.





#### **Crude Steel Capacity Utilization Ratio**







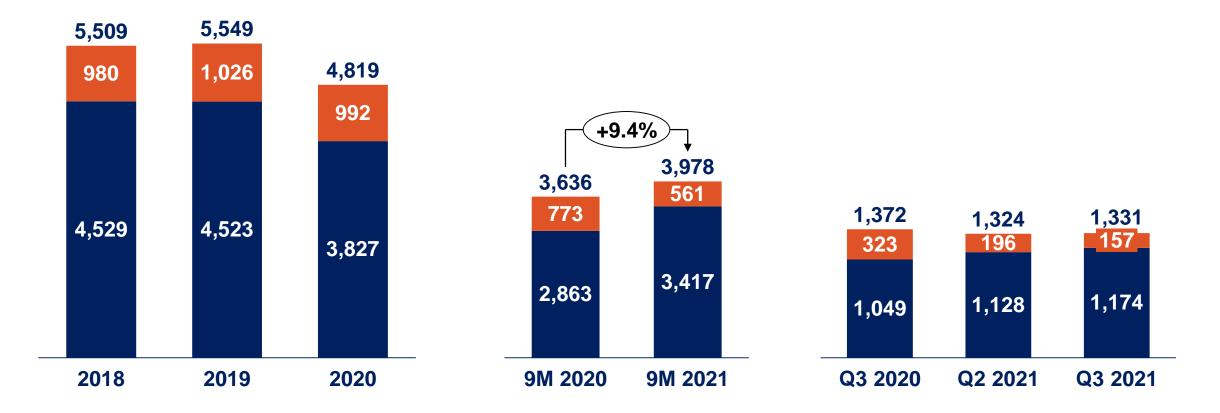




#### Production (000 tons)



Total production increased by 9.4% YoY in 9M 2021.



Long Flat

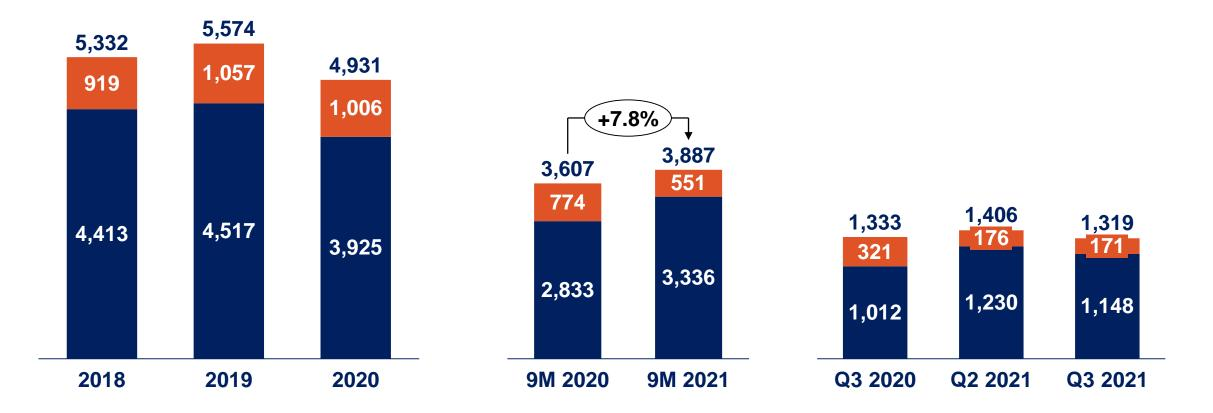


MINING METALLURGY

#### Sales Volume (000 tons)



Total sales volume increased by 7.8% YoY in 9M 2021.



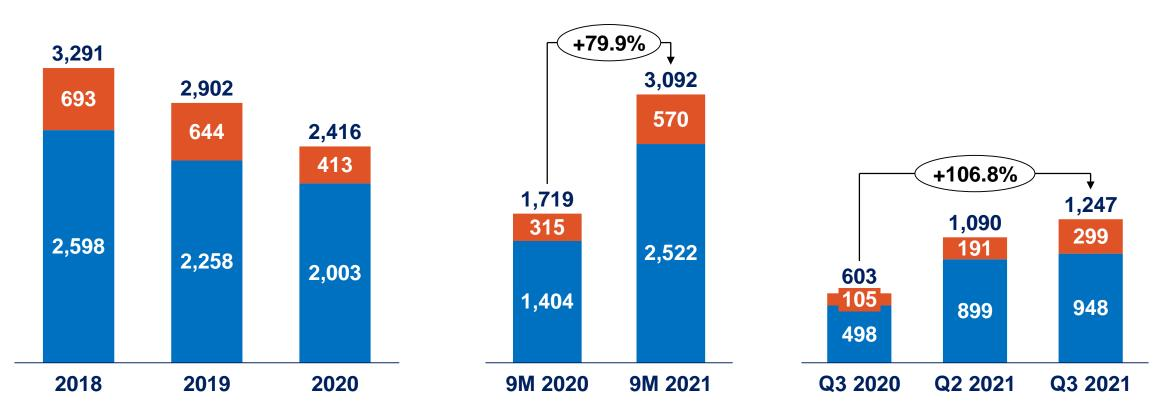




#### Net Sales Revenue (USD mn)



Total sales revenue increased by 106.8% YoY in Q3 2021



Export Domestic

9



MINING METALLURGY

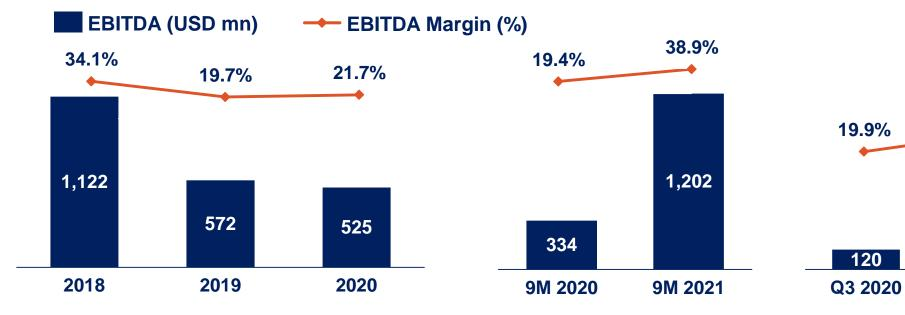
#### **EBITDA & Net Profit**



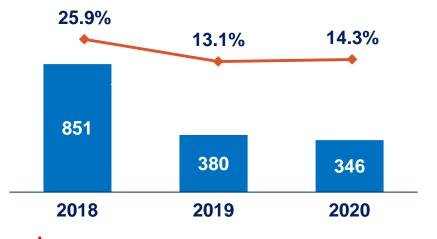
41.1%

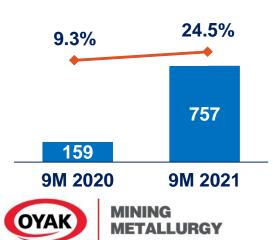
512

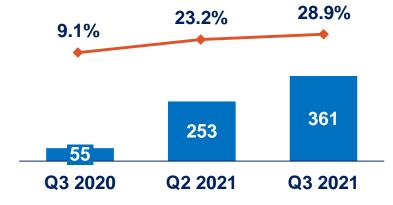
Q3 2021



Net Profit (USD mn) 🔶 Net Profit Margin (%)







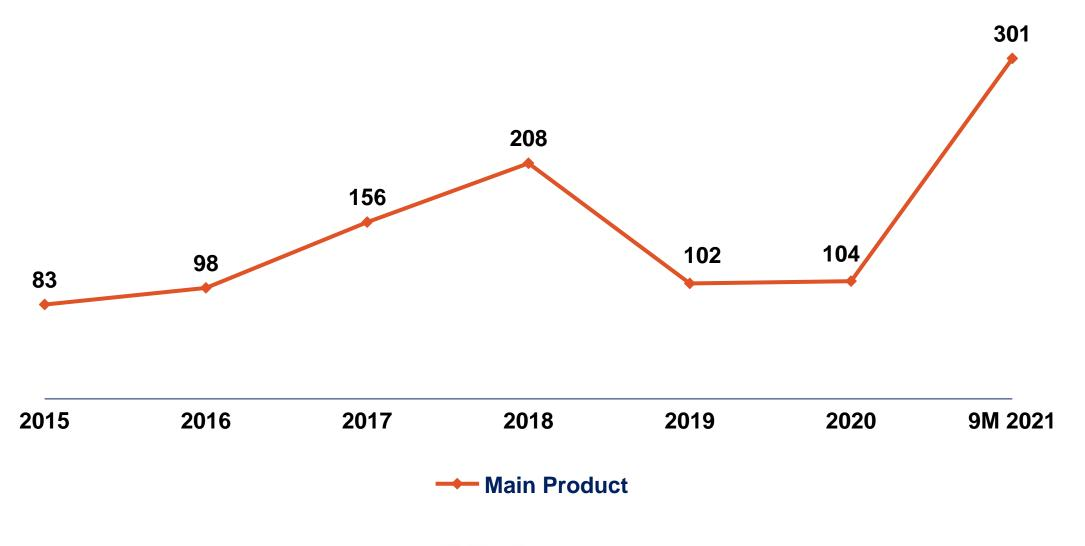
38.1%

415

Q2 2021

#### EBITDA per Ton (USD/ton)

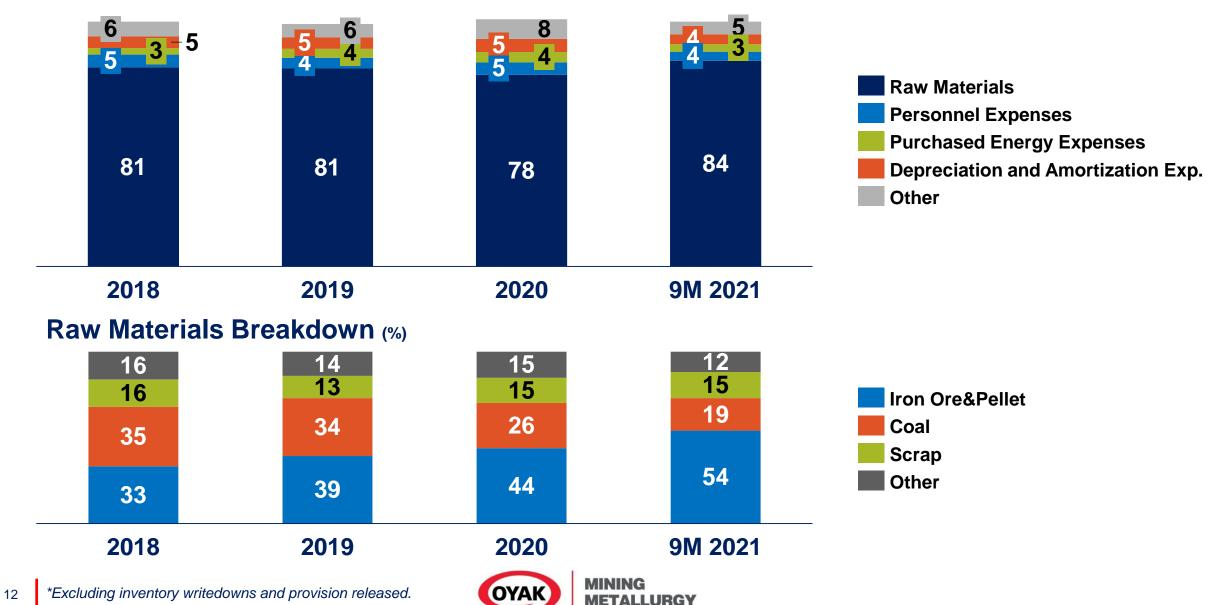






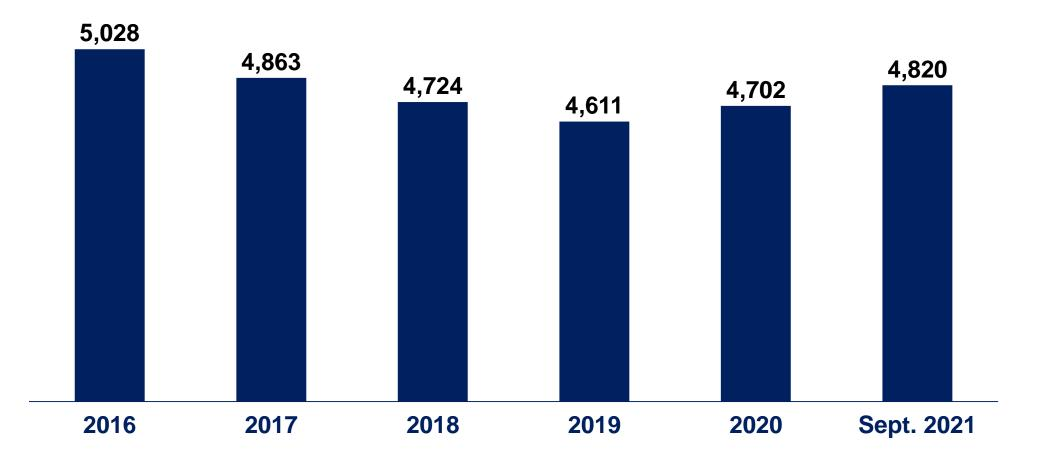
#### Cost of Sales Breakdown\* (%)





#### **Number of Employees**









	Note	01.01.2021- 30.09.2021 (Thousand USD)	01.01.2021- 30.09.2021 (Thousand TRY)
Presentation Currency Translation	2.1		8.0877
Operating Profit		1,121,226	9,068,138
Depreciation and Amortisation Expenses		80,921	654,468
Cost of Sales	13	77,235	624,654
Marketing Expenses	14	3,213	25,987
General Administrative Expenses	14	473	3,827
POA Classification		(48)	(387)
Interest Income for Overdue Receivables	14	(30)	(246)
Rediscount Income	14	(18)	(141)
		1,202,099	9,722,219





#### **İsdemir Investor Relations**

investorrelations@erdemir.com.tr www.isdemir.com.tr/investor-relations/ +90 216 578 80 61



MINING METALLURGY